

Stewards of the Environment  $^{\mathsf{TM}}$ 



# Water Conservation During Climate Change...


Town of Stonington – Board of Selectmen Meeting January 26, 2022

Presented by: George S. Logan, Director - Community Relations





#### **About Aquarion**

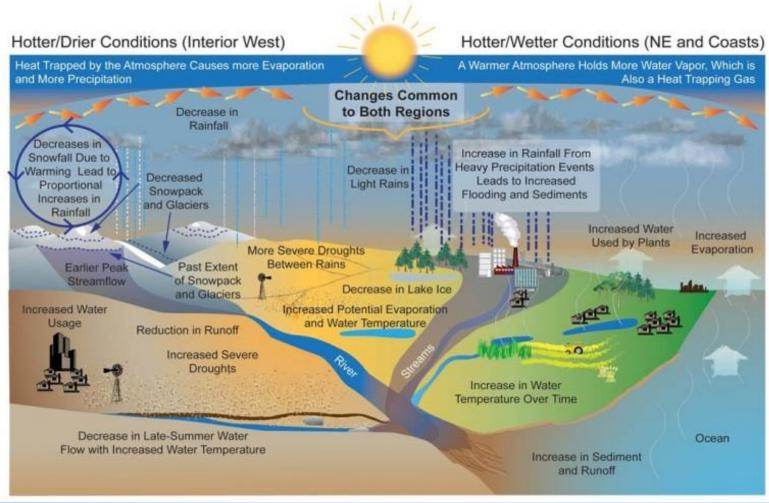


- Supplying water since 1857
- Over 700,000 people in 68 cities & towns in CT, MA & NH
- Palmer, Dean's Mill & Groton reservoirs – 122M storage; large watershed but small reservoirs
- Lantern Hill & private wells
- Serve 14,000 @ 1.5 mgd
- Eversource acquisitionDecember 2017





### The effects of climate change across the USA

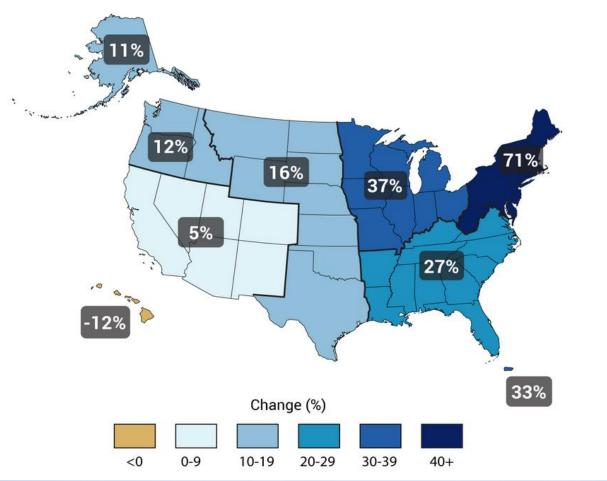






# The effects of climate change across the USA

Observed Change in Very Heavy Precipitation








National Climate
Assessment 2014

## The effects of climate change across the USA



#### Increased frequency of heavy rainstorms =

Increased soil erosion and nutrient loading to reservoirs =

Increased: turbidity, algae growth, taste and odor complaints, treatment costs, and treatment by-products.





#### ... across New England



Groton, Conn., March 2010



Deans Mill Reservoir, Stonington, Nov. 2016

#### **Common Themes**:

- Increased annual precipitation
- Increasing frequency of heavy rains
- Shift in precipitation frequency
- Warming annual temperatures
- Intense periods of dry weather lasting months at a time ("flash droughts")

NOAA





#### ...across New England

- The Northeast U.S. has become a "hot spot" for record floods and heavy rainfall in the past 10 years.
- Noticeable trends include: increased yearly rainfall, increased annual temperatures, and increased periods of intense, short-term droughts.



## The effects of climate change on storm events





Westport, Conn., 2012

Blizzard 2013

#### *More frequent intense storms =*

- Increased coastal erosion and damage to coastal infrastructure (water mains, wellfields, pump stations, etc.).
- Increased road salt use in winter = increased well contamination risk (small bedrock wells are especially vulnerable).
- Increased operational costs (storm damage, snow removal, emergency overtime, etc.).



#### Need for consistent Water Conservation





Bargh Reservoir, Stamford, June 2016

Bargh Reservoir, Stamford, December 2016

#### Increased periods of dry weather =

- "Flash droughts": rapid onset, lasting months at a time.
- Increased temperature and sunshine = increased algae growth.
- Falling groundwater levels.
- Increased risk of saltwater intrusion at coastal wells.
- Increased customer demand.





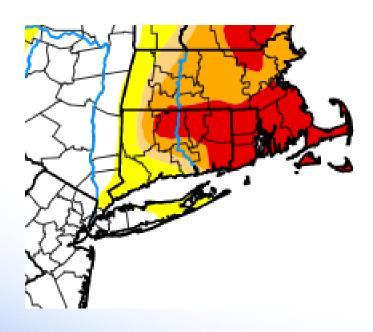
# 2020 In Review (Most Recent Drought Year)



# AQUARION



#### **US Drought Monitor - 2020**



#### **Intensity:**

- None
- **D0** (Abnormally Dry)
- **D1** (Moderate Drought)
- **D2** (Severe Drought)
- D3 (Extreme Drought)
- D4 (Exceptional Drought)
- No Data





#### Communications - 2020

- Electronic sign boards in six towns
- Social Media posts >1,000,000 impressions
- Weekly water supply updates posted on the Aquarion website
- Traditional media Newspapers, Newsletters, Radio, Billboards, etc.
- Emails sent directly to customers Four e-mails sent
- Reverse 911 messages sent to customers (3 messages sent)
- Weekly phone calls with Towns and regulators (DPH, PURA)
- Towns issuing their own conservation messaging
- Updates with irrigation contractor representatives



# AQUARION

# Third Drought Trigger Hit in 2020

# Mandatory Irrigation Ban Now In Effect

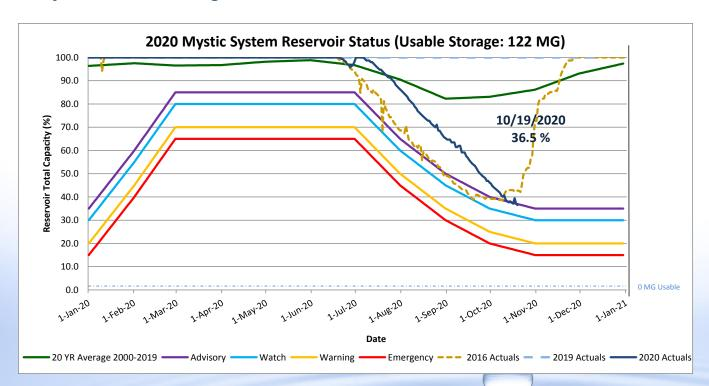
For Aquarion Customers in Darien, Greenwich, New Canaan, Stamford and Westport





# Mystic System - Stonington, CT - 2020

- 36.5% Full
- 43.2 MG Remaining
- 60 Days Remaining





### **Drought Summary for 2020**

- Most of CT in some level of drought
- In general reservoirs were at or above 2016 levels
- We hit our 3<sup>rd</sup> Trigger in Greenwich
- We hit our 1<sup>st</sup> Trigger in Mystic
- Mandatory Irrigation Ban in Greenwich, Stamford, Darien, New Canaan and Westport – October 14, 2020
- Issued a request to the rest of customers to turn off their irrigation systems





# Stonington / Mystic System Today





### Fresh Water Supply



#### **Treatment for Wells**

Mother Nature's Work


- Chlorination
- pH adjustment
- Possible iron or manganese removal





# Stonington / Mystic Supply

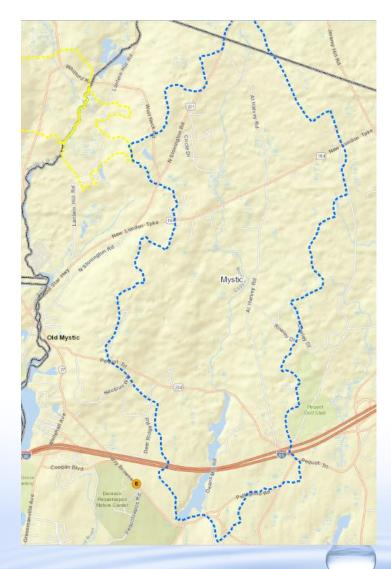
Dean's Mill & Palmer Reservoirs Lantern Hill Well Groton Water



OLD MYSTIC


Old Mystic Estates of at Stonington

#### **Protection Starts Here**



#### Watershed Protection



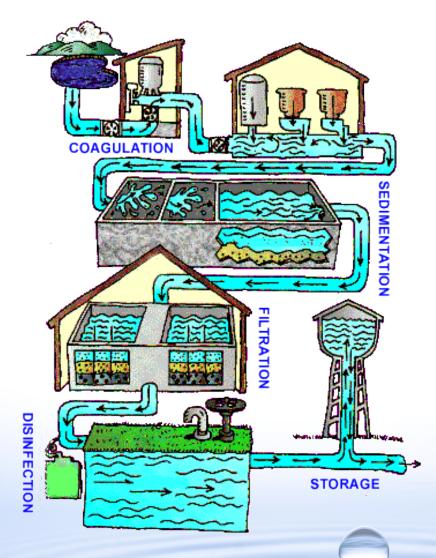


#### Water Treatment





#### Treatment Process - Overview



# Coagulation and Sedimentation







#### **Filtration**



# AQUARION



### Lower Filter Pipe Gallery





#### **Disinfection**

"Beer is proof that God loves us and wants us to be happy." \*

Incorrectly attributed to Ben Franklin







#### Chemical Feed System – Sodium Hypochlorite

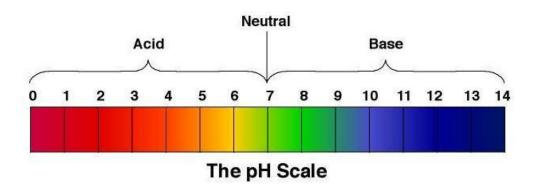






## Corrosion Control; pH Balance; Fluoride

- Nature's solvent
- Orthophosphate for corrosion control
- Hydrofluorosilicic acid for dental hygiene
- Sodium hydroxide (caustic soda) for pH balance










#### Inline Data to Control Room





#### **Control Room**



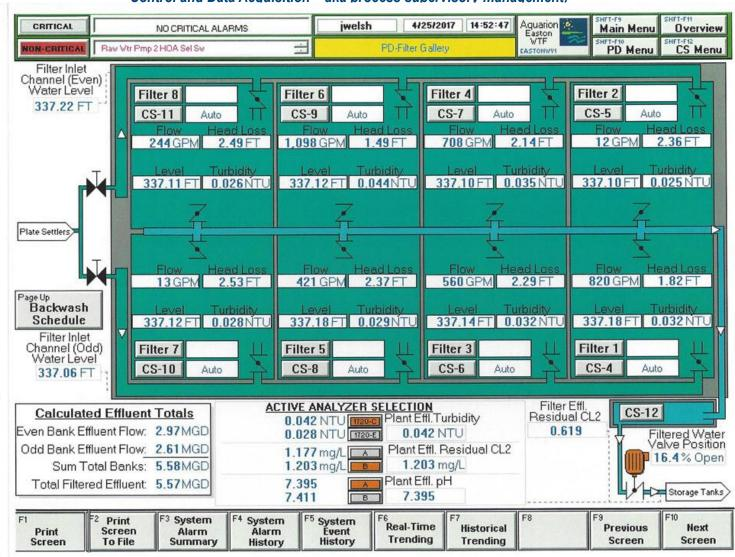
Supervisory Control and Data Acquisition: Uses computers for high-level process supervisory management





## SCADA Analysis

Control and Data Acquisition – aka process supervisory management)





# **Testing**






# Pequotsepos Tank



750,000 gallon capacity

# **Building the System**





# **AQUARION**

## Inside a Pump Station



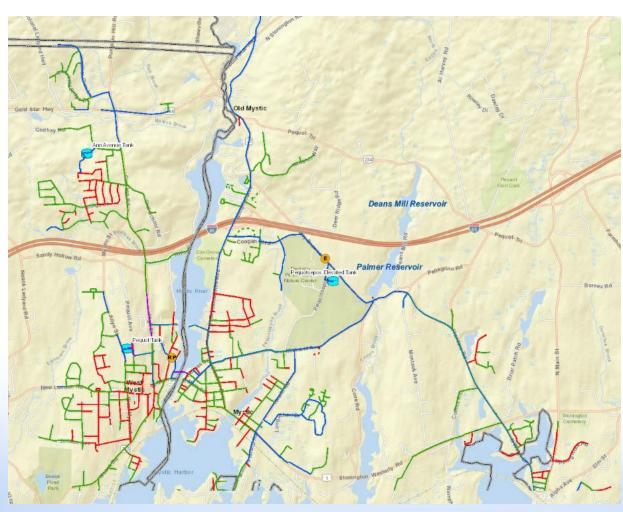




### The Distribution Network



## **Stonington Distribution**







## Water Quality Testing and Reporting

### Mystic System Water Quality Table

Your water has been tested for more than 100 compounds that are important to public health. Only 16 of these were detected, all of which were below the amounts allowed by state and federal law. Most of these

compounds are either naturally occurring or introduced as treatment to improve water quality. Monitoring frequency varies from daily to once every nine years per EPA regulation, depending on the parameter.

Our testing encompasses the full range of regulated inorganic, organic and radiological compounds and microbiological and physical parameters. Results shown below are for detected compounds only.

	Highest Allowed by Law			Mystic System Detected Level		
Substance (Units of Measure		MCL	Compliance	Test Date	Average	Range
Inorganic Compounds						
Barium (ppm)	2	2	YES++	2018	0.019	0.017 - 0.02
Copper (ppm)	1.3	AL = 1.3	YES	2016	0.27*	
Fluoride (ppm)	4.0	4.0	YES	2018	0.40	0.43 - 0.71
Lead (ppb)	0	AL = 15	YES	2016	ND < 1**	
Nitrate (ppm)	10	10	YES++	2018	0.051	0.055 - 0.088
Microbials						
Total Coliform	0 positive samples per month	2 positive samples per month	YES	2018	0^^	0-1
Turbidity (NTU)	NA	TT = 1 max	YES	2018	0.06+	0.00 - 0.67
Turbidity (NTU)	NA	TT = 95% of samples < 0.3	YES	2018	100%	
Disinfectant						
Chlorine (ppm)	MRDLG 4	MRDL 4	YES	2018	0.49	ND < 0.05 - 1.
Organic Compounds						
Total Organic Carbon /TOC	NA	TT Removal Ratio > 1#	YES	2018	1.6	1.4 – 1.9
Total Trihalomethanes (ppb)	NA	80	YES	2018	64***	17 100
Total Haloacetic Acids (ppb)	NA	60	YES	2018	52***	3-91
State-Required Testing						
Physical Characteristics <sup>^</sup>						
Color (CU)	NA	15	YES	2018	2	0-8
pH	NA	6.4 - 9.6	YES	2018	7.8	7.1 - 9.2
Turbidity (NTU)	NA	5	YES	2018	0.14	0.05 - 0.70
Inorganic Compounds						
Chloride (ppm)	NA	250	YES++	2018	20.2	20.7 - 45.2
Sodium (ppm)	NA	NL = 28	NA <sup>++</sup>	2018	26.0	25.3 - 30.3
Sulfate (ppm)	NA	SMCL = 250	NA <sup>++</sup>	2018	36.2	5.6 - 45.7



#### Footnotes and Definitions for table on left

>	Gi	ea	ter	tha
			100	

AL Action Level: The concentration of a contaminant which, if exceeded, triggers treatment or other requirements which a water system must follow.

### Color Units

MCL Maximum Contaminant Level. The highest level of a contaminant that is allowed in drinking water. MCLs are set as close to the MCLGs as feasible using the best available treatment technology.

MCLG Maximum Contaminant Level Goal: The level of a contaminant in drinking water below which there is no known or expected risk to health. MCLGs allow for a margin of safety.

MRDL Maximum Residual Disinfectant Level: The highest level of a disinfectant allowed in diniking water. There is convincing evidence that addition of a disinfectant is necessary for control of microbial contaminants.

MRDLG Maximum Residual Disinfectant Level Goal: The level of a dinking water disinfectant below which there is no known or expected risk to health. MRDLGs do not reflect the benefits of the use of disinfectants to control microbial contamination.

Not Applicable Not Detected

State of Connecticut customer notification level Nephelometric Turbidity Units, a measure of the presence of particles. Low turbidity is an indicator of high-quality water.

parts per billion, or micrograms per liter (ug/L) ppm parts per million, or milligrams per liter (mg/L) SMCL Secondary Maximum Contaminant Level

Treatment Technique: A required process intended to reduce the level of a contaminant in drinking water. 90th percentile value in copper monitoring. Result is

representative of customer sampling stagnant water. No locations exceeded the action level for copper. 90th percentile value in lead monitoring. Result is representative of customer sampling stagnant water No locations exceeded the action level for lead.

Reported value is the highest locational, annual average of quarterly measurements for disinfection by-products in the distribution system. Values in the range are individual measurements.

Value is the highest monthly average for turbidity reported from the surface water treatment plant effluent. Values in the range are individual measurements.

rheasilerients.
Aquarion Water Co. received a Notice of Violation
Aquarion Water Co. received a Notice of Violation
Nitrate, Nitrite, Intrapanic Compounds (IDCa) and
Volatile Organic Compounds (VOCa) at the Lantern
Hall Well effluent. The raw well water was checked
compliance. The way water was checked
compliance. The well so currently off-line and, when
re-activated this year, will be tested for Nitrate,
Nitrate, IOCs and VOCs at the plant effluent, which will bring the treatment plant back in compliance.

The monthly TOC removal ratio is calculated as the ratio between the actual TOC removed and the TOC rule removal requirements. This number should be greater than 1.

Measured at representative locations within the

Highest number of samples detected was 1/month. Yearly average is 0/month.

#### HEALTH EFFECTS


Sodium: If you have been placed on a sodium-restricted diet, please inform your physician that our water may contain as much as 30.3 ppm of sodium.





### Cost

- \$0.005 per gallon for the first 105,000 gallons
- \$0.002 per gallon for +105,000 gallons
- Billed by 1,000 gallons or 100 cubic feet







## **Ongoing**

- Nine surface water treatment plants @ 154 MGD
- 28 reservoir systems
- 73 wellfields
- 64 pump stations
- 49 tanks
- 122 pressure-reducing valve vaults
- Over 3,200 miles of mains









### Indoor Use ...

- 24% toilets
- 20% showers
- 19% faucets
- 17% clothes washers
- 3% baths
- 1% dishwashers
- 4% all other uses
- Federal Energy Policy Act of 1992 = showerheads max @ 2.5
   gpm and faucets @ 2.2 gpm.
- Reduce water use = reduced sewer use & fees





## Step Outside ...



## Stonington / Mystic Reservoir System - 2022

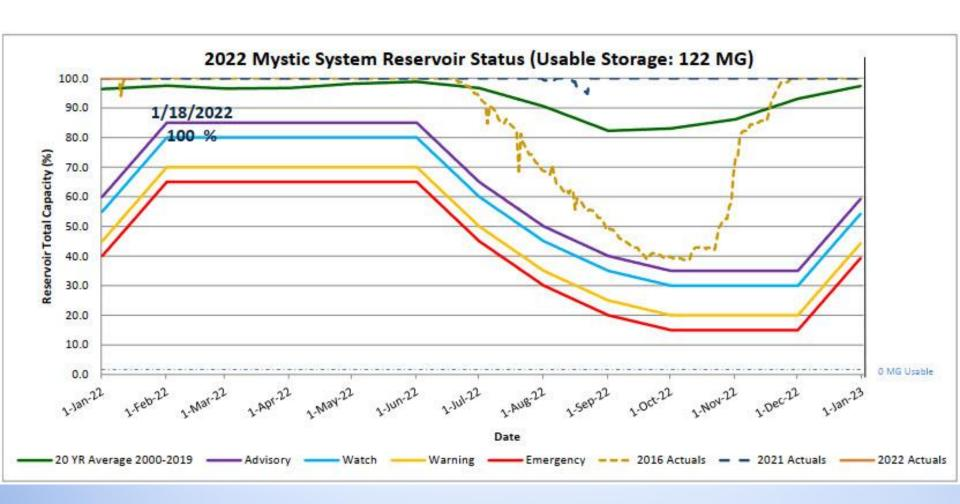
Summary table below for % full for each reservoir system as of the date noted.

Weekly Date	12/28/2021	12/31/2021	1/4/2022	1/11/2022	1/18/2022
Greater Bridgeport	99.4 %	99.4 %	99.5 %	99.5 %	99.5 %
System					
Greenwich System	95.6 %	95.6 %	96.2 %	95.6 %	95.7 %
Stamford System	93.2 %	93.1 %	93.3 %	93.2 %	93.5 %
Mystic System	100 %	100 %	100 %	100 %	<mark>100 %</mark>





## Stonington / Mystic Reservoir System - 2022








## Stonington / Mystic Reservoir System - 2022

# Smarter Watering Begins With You



Smarter watering is watering without wasting such an important, irreplaceable resource while also keeping your lawn and garden looking their best.

Most importantly, it can be as easy as following Aquarion's new, mandatory irrigation schedule. Or go a step further... upgrade to a high-efficiency, irrigation system. It'll do all the work for you and may even qualify you for a variance from the schedule.

Either way, you'll reduce what the EPA has identified as one of America's biggest water wasters – lawn and garden overwatering.

Meanwhile, you'll make more water available for vital needs throughout your community – like for fire protection and drinking. And that's just plain smart.

**Questions?** Contact Aquarion's Customer Service Center at 1-800-732-9678 or speak to a licensed irrigation professional.

For more information about the irrigation schedule and variance options, visit www.aquarionwater.com/watering.

#### Mandatory, Maximum Twice-Weekly Sprinkler Irrigation Schedule

Lest Digit of Your Address Nun	nber Please Water Only On:
0, 2, 4, 6 or 8 (even numbers)	Sunday& Wednesday12:01 am – 10:00 am, or 6:00 pm – Midnigh
1,3,5,7 or9 (add numbers)	Saturday & Tuesday 12:01 am – 10:00 am, or 6:00 pm – Midnight
No address number	Sunday & Wednesday 12:01 am - 10:00 am, or 6:00 pm - Midnight



Stewards of the Environment™



### Summary

Climate change requires us to plan on significantly varying conditions from season to season and from year to year, with dramatic swings in weather conditions and more frequent "extreme" weather and "flash droughts".

### Plan on:

- More frequent heavy rains
- More frequent flooding
- More frequent drought periods
- More frequent dry wells
- More frequent salt water intrusion
- Increased seasonal demand

We need to recognize the effects of climate change on our daily drinking water supplies. Increased weather



Stamford Advocate

will require more adaptability to maintain water quality and service. Every gallon saved is water that does not need to be pumped, treated and delivered. Therefore, conservation helps slow the rise of water rates over the long term. Conservation programs will continue to have a significant impact on water planning efforts.



Thanks for everything you are doing to save water - and to help ensure that your community has enough for its most critical needs.





### **Questions**



Stewards of the Environment  $^{\text{\tiny TM}}$ 



